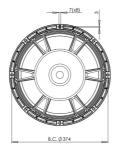
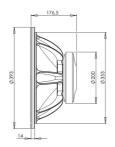


15FW76 8Ω

# LF Drivers - 15.0 Inches





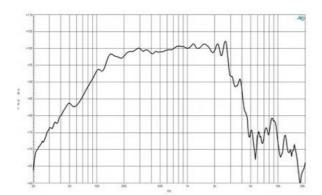


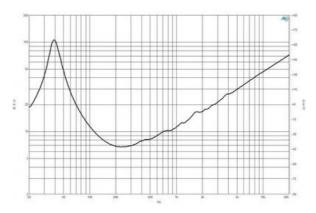
- 1000 W continuous program power capacity

- 76 mm (3 in) copper voice coil
  40 2000 Hz response
  100 dB sensitivity
  Aluminium demodulating ring allows a very low distortion figure
- Double silicone spider and ventilated voice coil gap



LF Drivers- 15.0 Inches





## SPECIFICATIONS

Nominal Diameter	380 mm (15.0 in)
Nominal Impedance	8 Ω
Minimum Impedance	6.4 Ω
Nominal Power Handling <sup>1</sup>	500 W
Continuous Power Handling <sup>2</sup>	1000 W
Sensitivity <sup>3</sup>	100.0 dB
Frequency Range	40 - 2000 Hz
Voice Coil Diameter	76 mm (3.0 in)
Winding Material	Copper
Former Material	Glass Fibre
Winding Depth	19.0 mm (0.75 in)
Magnetic Gap Depth	11.0 mm (0.43 in)
Flux Density	1.25 T

# DESIGN

Surround Shape

Recommended Tuning

Cone Shape	Exponential
Magnet Material	Ferrite
Spider	Double Silicone
Pole Design	T-Pole
Woofer Cone Treatment WP V	Naterproof Front Side
Recommended Enclosure	80.0 dm <sup>3</sup> (2.82 ft <sup>3</sup> )

## PARAMETERS<sup>4</sup>

5.1 Ω
0.22
5.1
0.21
138.0 dm <sup>3</sup> (4.9 ft <sup>3</sup> )
855.0 cm <sup>2</sup> (132.5 in <sup>2</sup> )
3.9 %
7.0 mm
8.0 mm
117.0 g
26.2 Txm
1.4 mH
181 Hz

#### MOUNTING AND SHIPPING INFO

Overall Diameter	393 mm (15.5 in)
Bolt Circle Diameter	374 mm (14.7 in)
Baffle Cutout Diameter	354.0 mm (13.9 in)
Depth	177 mm (6.97 in)
Flange and Gasket Thicknes	SS 14 mm (0.55 in)
Air Volume Occupied by Driv	/er
	5.5 dm <sup>3</sup> (0.19 ft <sup>3</sup> )
Net Weight	
	5.5 dm <sup>3</sup> (0.19 ft <sup>3</sup> )
Net Weight	5.5 dm <sup>3</sup> (0.19 ft <sup>3</sup> ) 9.2 kg (20.2 lb)

#### SERVICE KIT

RCK15FW768

Triple Roll

50 Hz

- 2 hours test made with continuous pink noise signal within the range Fs-10Fs. Power calculated on rated nominal impedance. Loudspeaker in free air.
   Power on Continuous Program is defined as 3 dB greater than the Nominal rating.
   Applied RMS Voltage is set to 2.83 V for 8 ohms Nominal Impedance.
   Thiele-Small parameters are measured after a high level 20 Hz sine wave preconditioning test.